FOUR CAMPUSES UNITED ALL FOUR: COLORADO

FY 2017-18 Operating Budget June 15, 2017



General Budget Terminology

- Current Funds Budget The current funds budget includes those economic resources of the institution which are expendable for any purpose in performing the primary objectives of the institution. Current funds are categorized by three funds: Education & General, Auxiliary and Restricted.
- Auxiliary Auxiliary enterprises are self-contained business units that charge a fee
 and exist to provide a service to students, faculty, or staff. Examples of Auxiliary &
 Self-funded Activities: Intercollegiate Athletics, Bookstores, Housing Operations,
 Parking etc. These funds are not appropriated by the State.
- Unrestricted vs. Restricted Funds Unrestricted current funds include all funds that leadership may use for the primary mission of the institution (tuition, state support). Restricted funds consist of those funds restricted by donors or other outside agencies for a specific purpose (research, endowments).



General Budget Terminology

NACUBO functional categories — The National Association of College and University Business Officers (NACUBO) establishes definitions for the functional expenditure categories, which group and aggregate expenses by institutional purpose.

- Instruction
 Includes all activities that are part of an institution's instructional
 program. Included are credit and noncredit courses. Includes departmental research
 and sponsored instruction.
- Research
 Includes all activities specifically organized and separately budgeted to produce research.
- Public Service

 Includes identified activities that are established primarily to provide non instructional services beneficial to individuals and groups external to the institution (i.e. community service).
- Academic Support

 – Includes support services for the institution's primary missions:
 instruction, research, and public service. Examples include: Libraries, Ancillary
 – Support.



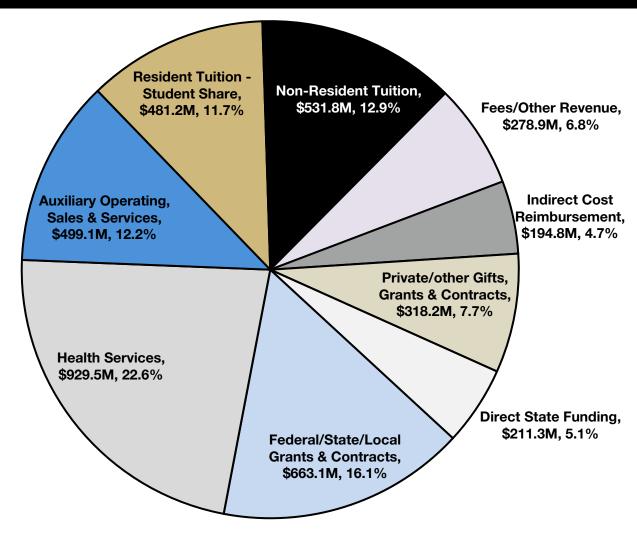
General Budget Terminology

- **Student Services** Those activities whose primary purpose is to contribute to the student's emotional and physical well-being outside the context of the formal instructional program. Examples: *Tutoring, Counseling and Career Guidance, Student Health Services*.
- Institutional Support

 Includes central executive-level activities concerned with
 management and long-range planning of the entire institution, such as the governing
 board, planning and programming, and legal services; fiscal operations,
 administrative data processing, employee personnel and records.
- Operation & Maintenance of Plant
 Includes the operation and maintenance of physical plants for all institutional activities, including auxiliary enterprises and independent operations.
- Scholarships & Fellowships—Includes grants-in-aid, trainee stipends, tuition and fee waivers, prizes to undergraduate students and trainee stipends for grads.



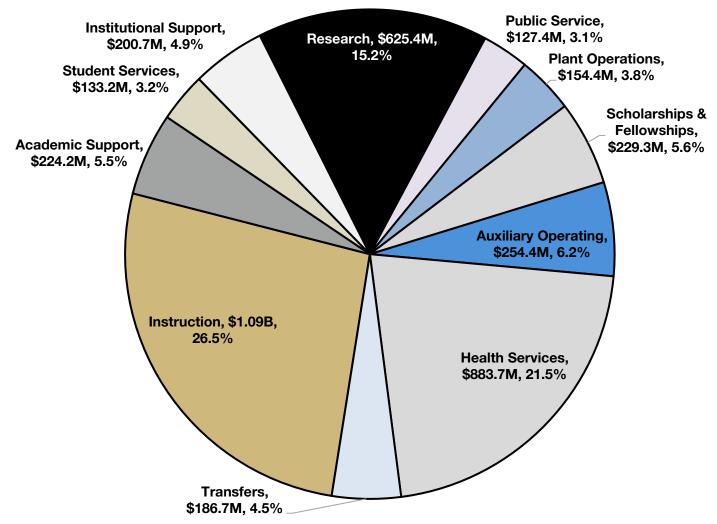
FY 2017-18 Total Current Funds Budget Consolidated – Sources of Revenue



Total Current Funds Budget = \$4.11 Billion



FY 2017-18 Total Current Funds Budget Consolidated – Expenditures



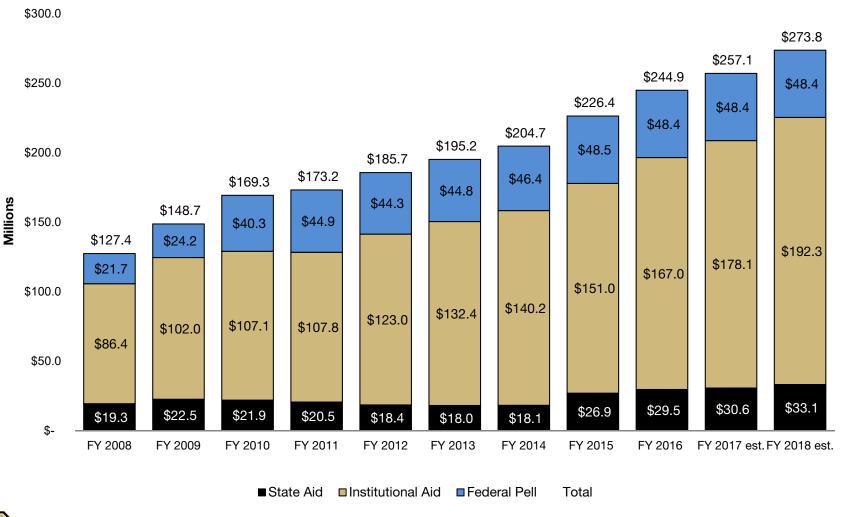


University of Colorado

Boulder | Colorado Springs | Denver | Anschutz Medical Campus


FOUR CAMPUSES UNITED

CU Investment in Financial Aid



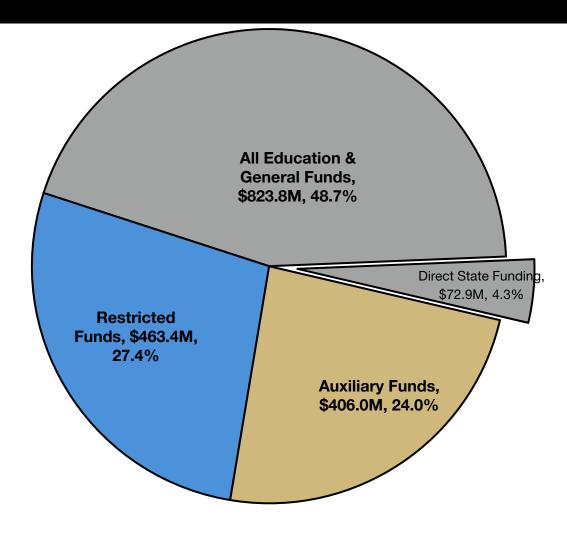


Boulder Campus





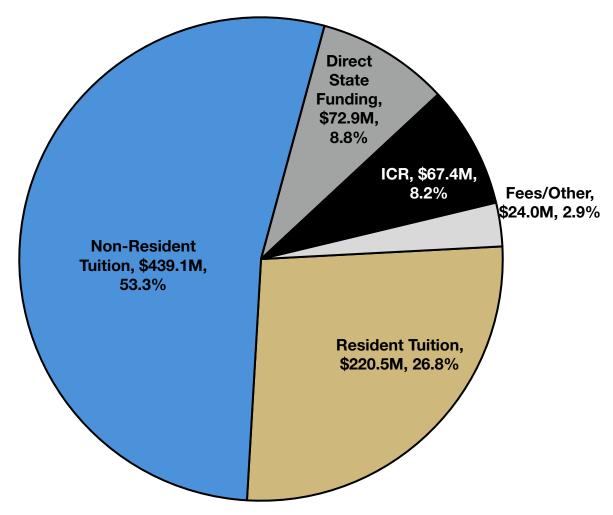
CU-Boulder FY 2017-18 Total Current Funds Budget



Total Current Funds Budget = \$1.69 Billion




CU-Boulder FY 2017-18 Education & General Budget Sources of Revenue



Total Education & General Budget = \$823.8 Million

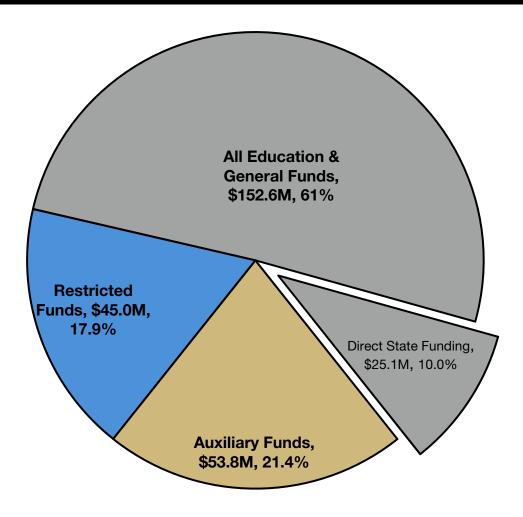


Colorado Springs Campus





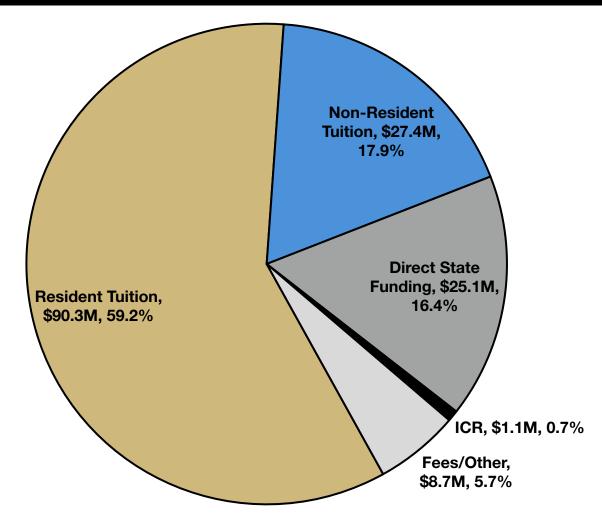
UCCS FY 2017-18 Total Current Funds Budget



Total Current Funds Budget = \$251.5 Million



UCCS FY 2017-18 Education & General Budget Sources of Revenue



Total Education and General Budget = \$152.6 Million

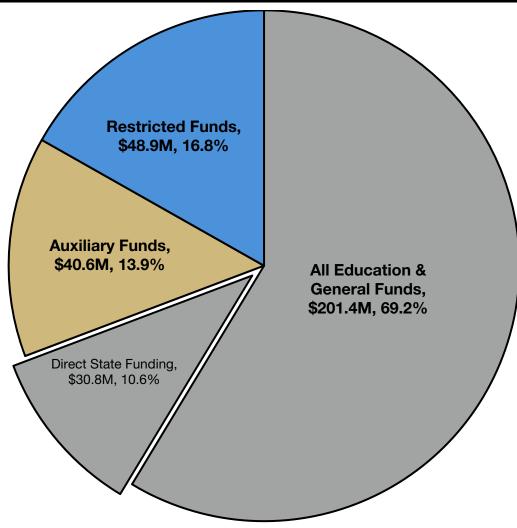


Denver Campus





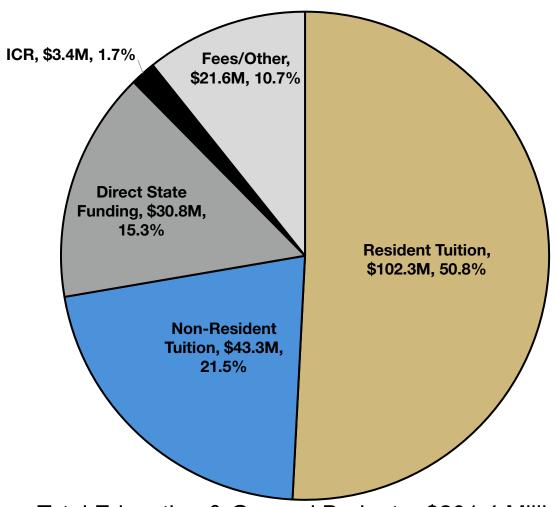
CU Denver FY 2017-18 Total Current Funds Budget



Total Current Funds Budget = \$290.8 Million



CU Denver FY 2017-18 Education & General Budget Sources of Revenue



Total Education & General Budget = \$201.4 Million

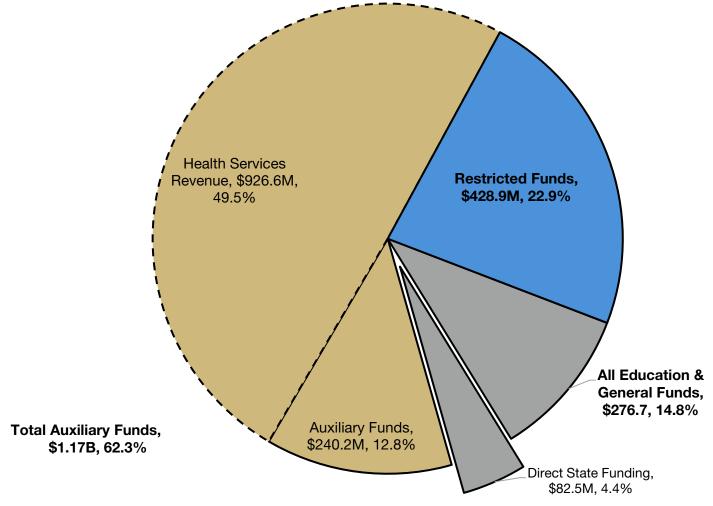


Anschutz Medical Campus





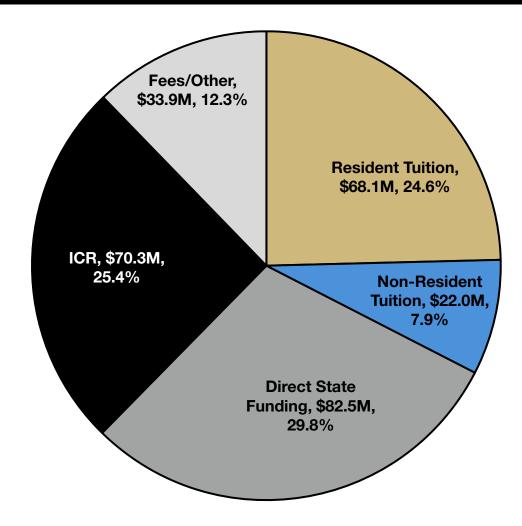
Anschutz Medical Campus FY 2017-18 Total Current Funds Budget



Total Current Funds Budget = \$1.87 Billion




Anschutz Medical Campus FY 2017-18 Education & General Budget Sources of Revenue



Total Education & General Budget = \$276.7 Million

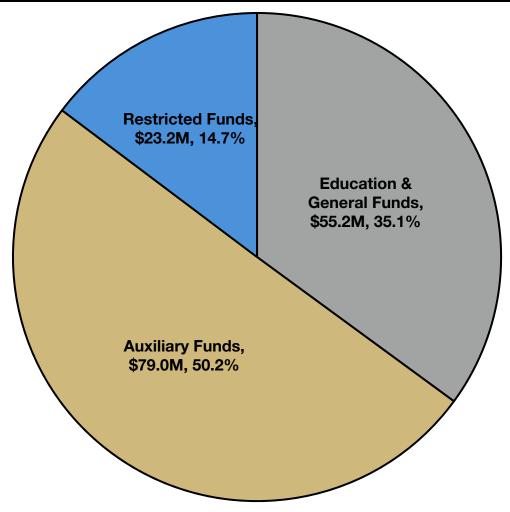


System Administration





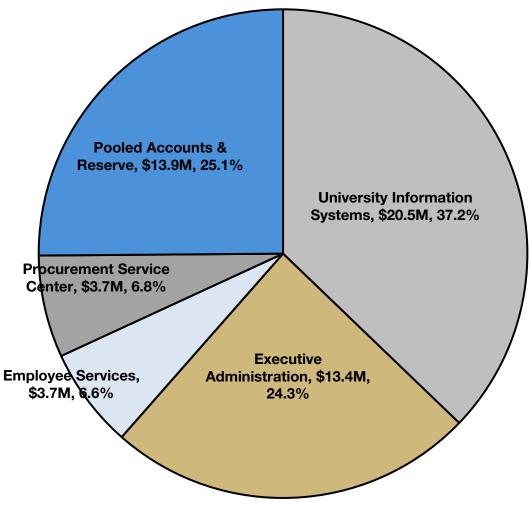
System Administration FY 2017-18 Total Current Funds Budget



Total Education & General Budget = \$157.4 Million



System Administration FY 2017-18 Campus Support Budget by Department



Total Campus Support Budget = \$55.2 Million



2017 - Looking Ahead

July Retreat

BOR Metrics

September Meeting

- Compensation Report
- Enrollment Update
- Campus Efficiency Update

November/December Meeting

- CU Finances
 - Including unobligated and capital detail
- Carry forward report by campus including auxiliaries
- Revenue, expenditures and transfer summary report by campus
- Financial Aid



FY 2017-18 Capital Funding

- CU requested state funding for five capital construction projects in FY 2017-18 (\$132.4Mstate, \$99.5M cash), but none received state funding.
- The CU System (including AHEC) did receive a total of \$28.9 million in controlled maintenance funding through the SB17-254 (Long Bill) and SB17-267 (Sustainability of Rural Colorado).

Campus	Controlled Maintenance					
CU Boulder	\$12.7 million					
UCCS	\$3.7 million					
CU Anschutz	\$7.7 million					
CU Denver (AHEC)	\$4.9 million					



FY 2018-19 State Funded Capital Budget Request

CU Rank	Campus	Project	Source of Funding	_	Y 2017-18 Request	FY 2018-19 Request			FY 2019-20 Request	FY 2020-21 Request		FY 2021-22 Request		Total	
1	Anschutz	Colorado Center for Personalized Medicine & Behavioral Health (formerly Interdisciplinary Building 1)	State	\$	-	\$	25,262,562	\$	26,778,316	\$	=	\$	-	\$	52,040,878
			University	\$	32,270,515	\$	144,313,093	\$	11,405,000	\$	-	\$	=	\$	187,988,608
			Total	\$	32,270,515	\$	169,575,655	\$	38,183,316	\$	-	\$	-	\$	240,029,486
2	Boulder	Hellems Capital Renewal and Renovation	State	\$	-	\$	3,180,000	\$	9,540,000	\$	9,540,000	\$	9,540,000	\$	31,800,000
			University	\$	-	\$	4,065,000	\$	13,320,000	\$	12,908,060	\$	12,906,940	\$	43,200,000
			Total	\$	-	\$	7,245,000	\$	22,860,000	\$	22,448,060	\$	22,446,940	\$	75,000,000
		Francisco & Dhysical Caianasa	State	\$	-	\$	13,210,182	\$	28,090,233	\$	10,670,472	\$	-	\$	51,970,887
3	Denver	Engineering & Physical Sciences Building/Renovation	University	\$	-	\$	4,403,394	\$	9,363,411	\$	3,556,824	\$	-	\$	17,323,629
			Total	\$	•	\$	17,613,576	\$	37,453,644	\$	14,227,296	\$	-	\$	69,294,516
	UCCS	Renovation of Existing Engineering Building	State			\$	8,405,336	\$	24,261,773	\$	-	\$	-	\$	32,667,109
4			University	\$	-	\$	-	\$	-	\$	-	\$	-	\$	-
			Total	\$	-	\$	8,405,336	\$	24,261,773	\$	-	\$	-	\$	32,667,109
	Anschutz	Building 500 Renovation	State	\$	-	\$	5,266,449	\$	-	\$	-	\$	-	\$	5,266,449
5			University	\$	-	\$	5,266,449	\$	-	\$	-	\$	-	\$	5,266,449
			Total	\$	-	\$	10,532,898	\$	-	\$	-	\$	-	\$	10,532,898
	Boulder	Guggenheim Geography Building Capital Renewal and Renovation	State	\$	-	\$	985,612	\$	8,903,221	\$	-	\$	-	\$	9,888,833
6			University	\$	-	\$	1,478,416	\$	13,354,813	\$	-	\$	-	\$	14,833,229
			Total	\$	-	\$	2,464,028	\$	22,258,034	\$	-	\$	-	\$	24,722,062
	Anschutz	College of Nursing and Student Support/ Services Renovations	State	\$	-	\$	8,145,216	\$	-	\$	-	\$	-	\$	8,145,216
7			University	\$	-	\$	8,145,216	\$	-	\$	-	\$	-	\$	8,145,216
			Total	\$	-	\$	16,290,432	\$	-	\$	-	\$	-	\$	16,290,432
Total State Funds Request			State	\$	-	\$	64,455,357	\$	97,573,543	\$	20,210,472	\$	9,540,000	\$	191,779,372
Total Cash Funds Request			University	\$	32,270,515	\$	167,671,568	\$	47,443,224	\$	16,464,884	\$	12,906,940	\$	276,757,131
Total Prioritized Request			Total	\$	32,270,515	\$	232,126,925	\$	145,016,767	\$	36,675,356	\$	22,446,940	\$	468,536,503
Suppleme Funding Rec	lemental	Systems Ristoch Academia Win -	State	\$	-	\$	-	\$	-	\$	-	\$	-	\$	15,000,000
		Systems Biotech Academic Wing (Previous FY 2015-16 State Funding)	University	\$	10,903,585	\$		\$	-	\$	-	\$	-	\$	28,169,753
Boulder			Total	\$	10,903,585	\$	-	\$	-	\$	-	\$	-	\$	43,169,753



FY 17-18 to FY 18-19 Two-Year List of Cash Needs

- Two-Year List includes 7 new projects.
- Center for Personalized Medicine is standalone design and project from the state request for construction funds.

Campus	Project	Source of Funding	June 2017 Request			Total Project Costs		
Anschutz	Colorado Center for Personalized Medicine and Behavioral Health (formerly Interdisciplinary Building 1)*	Campus Reserves	\$	32,270,515	\$	240,029,486		
	Addition to Euclid Avenue Autopark - Amendment**	Campus Reserves	\$	9,955,672	\$	52,955,672		
Boulder	Aerospace Engineering Sciences Building	Campus Reserves and Debt	\$	77,042,412	\$	82,545,712		
Boulder	23rd Street Bridge Capital Renewal	Campus Reserves and FEMA	\$	4,031,455	\$	4,031,455		
	Williams Village East Residence Hall	Campus Reserves and Debt	\$	96,700,000	\$	96,700,000		
UCCS	Hybl Sports Medicine (was Health II)	Debt, RTA Funds and Lease payments	\$	61,425,000	\$	61,425,000		
0000	Indoor Practice Field and Baseball Diamond**	Campus Reserves, Debt, Initiative Funds, and Gifts	\$	1,269,000	\$	13,269,000		
CU System Total Cash Fund Request			\$	282,694,054				
*Includes out-y	ear state request							
** Budget Incre	ase Two-Year Cash List							

