## **Freshman Retention Rates**

Goal

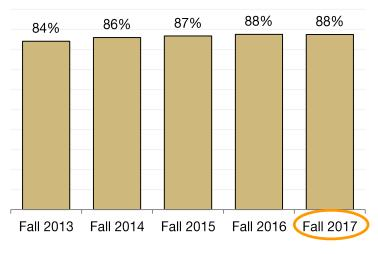
- Freshman retention rates are based on first-time, full-time freshmen returning for their sophomore year.
- The year indicates the entering fall cohort;
- The rate is the percentage of students enrolled the following fall term.

Boulder | Colorado Springs | Denver | Anschutz Medical Campus

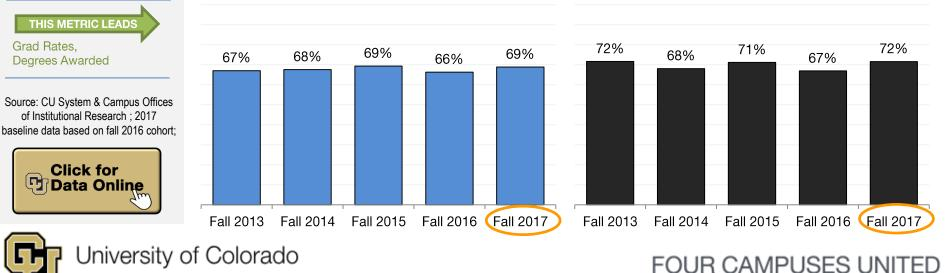
<b>Retention Rate</b> (First-Time Freshman)				
	2017 BASELINE	2023 GOAL		
BOULDER	88%	93%		
UCCS	66%	<b>72</b> %		
DENVER	67%	75%		
ANSCHUTZ	N/A	N/A		

UCCS

**Boulder** 



Denver

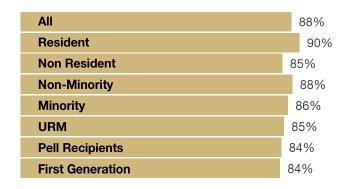


2019.05

## Freshman Retention Rates Fall 2017 First-Time Full-Time Cohort

### Boulder

- Six-year graduation rate is based on firsttime, full-time freshmen.
- The year indicates the entering fall cohort;
- The rate is the percentage of students who earned a degree within six years.



UCCS

### Denver

All		69%
Resident		70%
Non Resident	64	%
Non-Minority		71%
Minority	65%	
URM	63%	
Pell Recipients	64%	
First Generation	65%	

	72%	
	73%	
6	6%	
	69%	
	72%	
	68%	
64	64%	
65	65%	
	64	

## FOUR CAMPUSES UNITED

Source: CU System & Campus Offices of Institutional Research





NEW

•

## Freshman Retention Rate – State Comparison Fall 2016 First-Time Full-Time Cohort


Freshman retention ٠ CO School of Mines 93% rates are based on first-time, full-time freshmen returning for CU Boulder 87% their sophomore year. CSU 82% The Anschutz Medical Campus does not CO Mesa enroll first-time 73% freshmen. UNC 71% CU Denver 67% UCCS 66% Western 64% **CSU-Pueblo** 63% Metro State 63% Source: CU System & Campus Offices of Institutional Research; IPEDS 2017; 62% Adams Fort Lewis 57% 10% 20% 0% 30% 40% 50% 60% 70% 80% 90% 100%

#### University of Colorado Boulder | Colorado Springs | Denver | Anschutz Medical Campus

### FOUR CAMPUSES UNITED

2019.05

# Freshman Retention Rate – Peer Comparison





FOUR CAMPUSES UNITED

2019.05