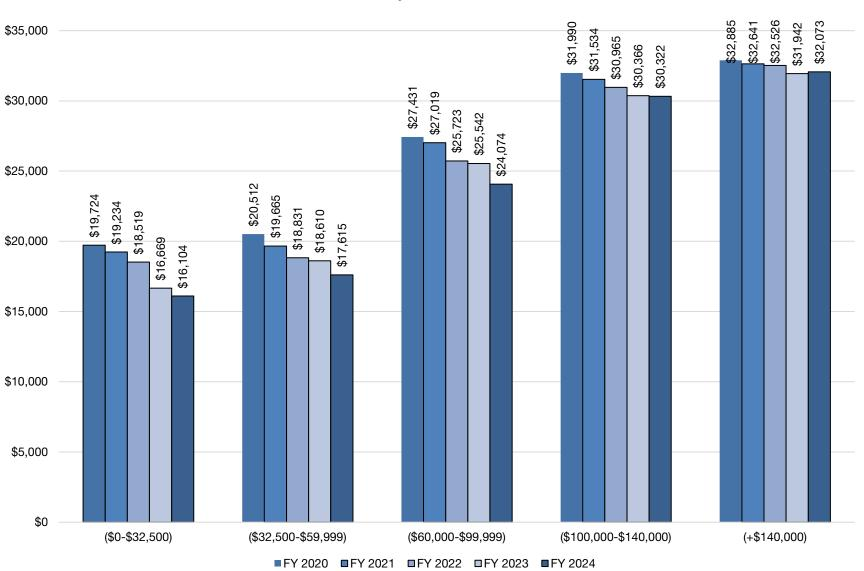


Out-of-Pocket Costs - Boulder

Inflation adjusted to 2023 dollars



FY 2020 to FY 2024

Out-of-Pocket Costs are declining compared to inflation

- Calculation: Average Cost of Attendance minus Average Grant Aid
- Income range is based on Adjusted Gross Income.
- Inflation adjusted to 2023 dollars using CPI-Denver-Aurora-Lakewood https://data.bls.gov/time series/CUURS48BSA0



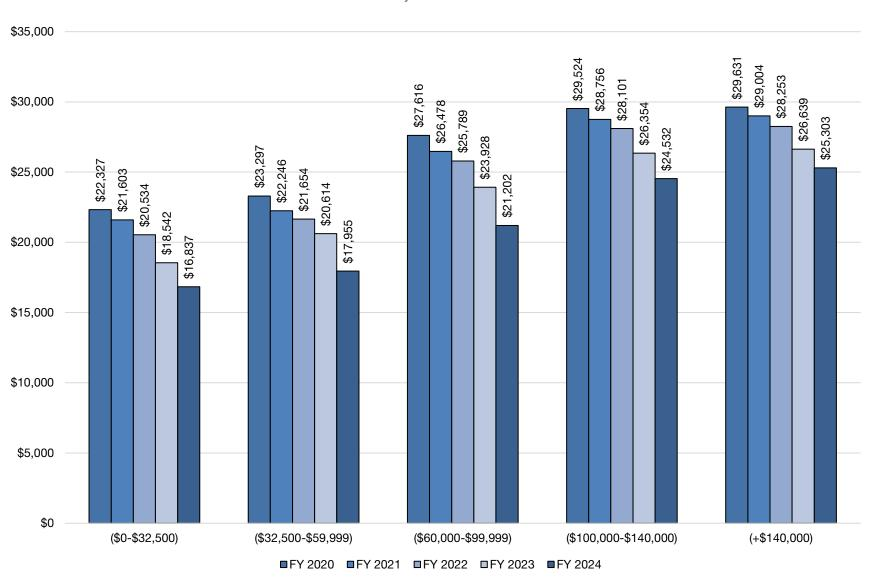






Out-of-Pocket Costs - UCCS

Inflation adjusted to 2023 dollars



FY 2020 to FY 2024

Out-of-Pocket Costs are declining compared to inflation

- Calculation: Average Cost of Attendance minus Average Grant Aid
- Income range is based on Adjusted Gross Income.
- Inflation adjusted to 2023 dollars using CPI-Denver-Aurora-Lakewood https://data.bls.gov/time series/CUURS48BSA0





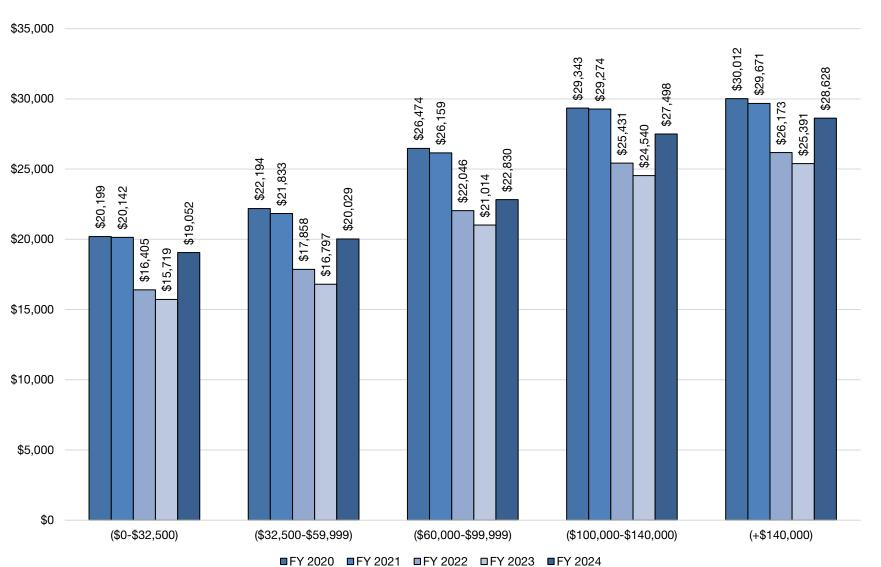


71



Out-of-Pocket Costs - Denver

Inflation adjusted to 2023 dollars



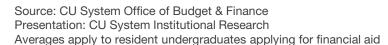
FY 2020 to FY 2024

Out-of-Pocket Costs are declining compared to inflation

- Calculation: Average Cost of Attendance minus Average Grant Aid
- Income range is based on Adjusted Gross Income.
- Inflation adjusted to 2023 dollars using CPI-Denver-Aurora-Lakewood https://data.bls.gov/time series/CUURS48BSA0

Denver Note: Beginning in FY 2022, financial aid adjusted the COA calculations in costs for students with On-Campus Housing vs. Off-Campus Living with Parents, which lowered the average Cost of Attendance in financial aid data.



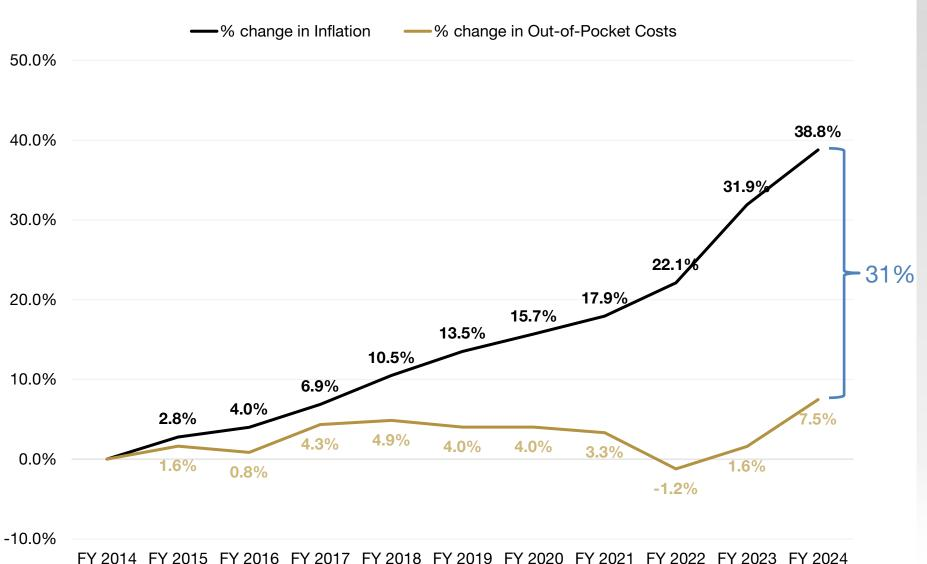


72



Out-of-Pocket Costs - CU System

Resident students applying for financial aid with income < \$100,000



73

FY 2014 to FY 2024

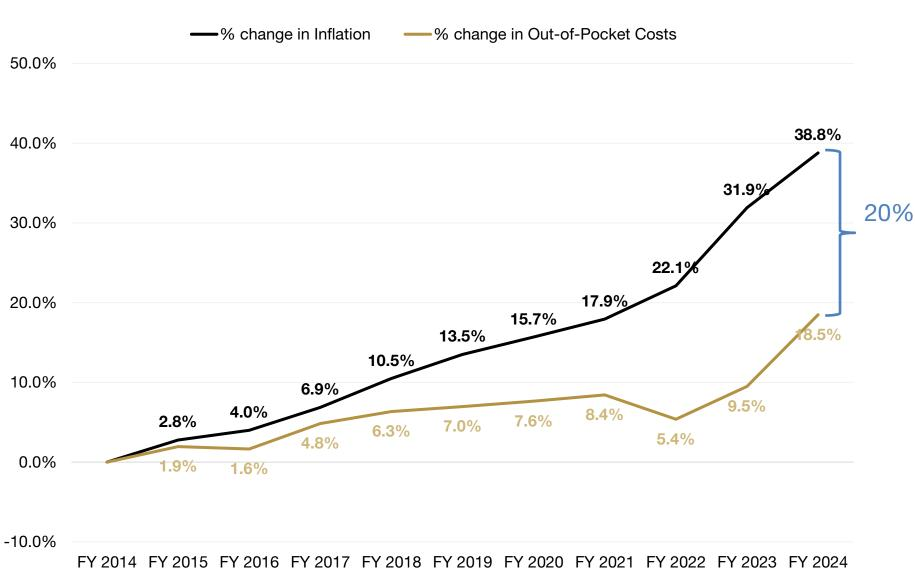
- · Average Cost of Attendance (COA) minus average grant aid package.
- Grant aid is the sum of federal, state, institutional aid and other scholarships.
- Includes resident undergraduates applying for financial aid.
- Inflation based on CPI-Denver-Aurora-Lakewood (thru 2023) https://data.bls.gov/time series/CUURS48BSA0





Out-of-Pocket Costs – CU System

Resident students applying for financial aid (all income groups)



74

FY 2014 to FY 2024

- Average Cost of Attendance (COA) minus average grant aid package.
- Grant aid is the sum of federal, state, institutional aid and other scholarships.
- Includes resident undergraduates applying for financial aid.
- Inflation based on CPI-Denver-Aurora-Lakewood (thru 2023) https://data.bls.gov/time series/CUURS48BSA0

