


## **University of Colorado**

Economic Contribution to Colorado's Economy Preliminary Draft Findings



# FOUR CAMPUSES UNITED ALL FOUR: ONE

## University of Colorado

Boulder | Colorado Springs | Denver | Anschutz Medical Campus


#### Overview

- Continue to experience tight labor conditions
- Overarching economic issues include:
  - worker shortages, high inflation, rising interest rates, and disrupted supply chains
- Entering a slow economic period
- Universities drive economic impact from multiple sources
- CU system impacts every single county in Colorado
- Employed 34,600 faculty/staff, 13,000 students in FY2021-22
- Spent total of \$4.8 billion on operations, research, and construction in FY2021-22
- Total university + hospitals impact: \$13.3B
- Contributes to the skilled labor force, industry growth, and innovation

CU Economic Impact (FY 2021-22)

### \$13.3 billion

Total impact from CU Campuses + Anschutz affiliate hospitals



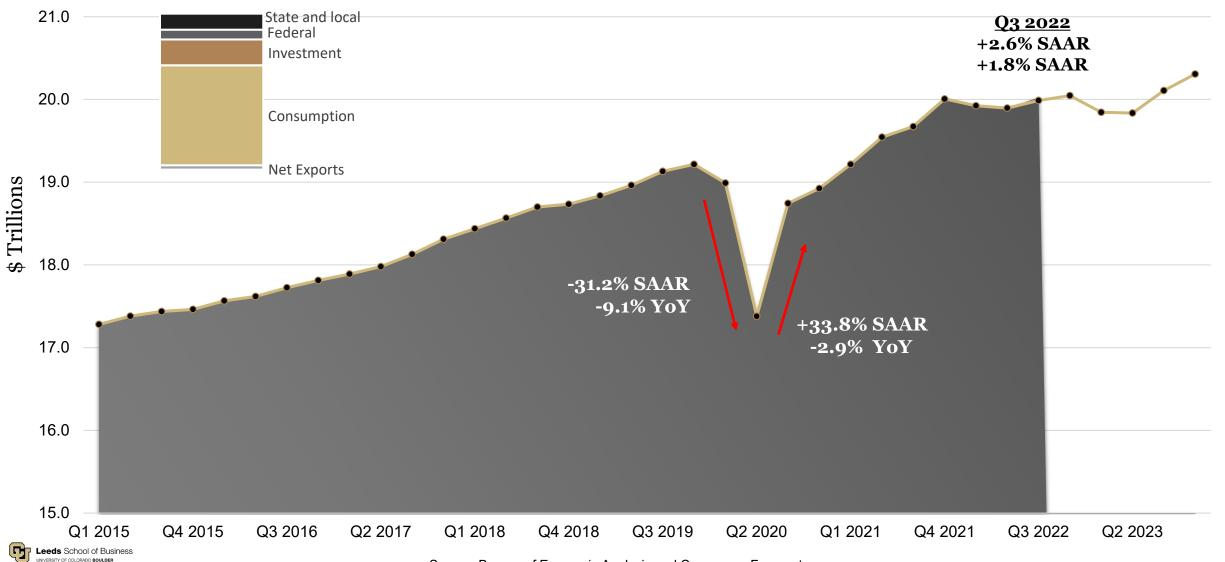




#### Key Findings

- The University of Colorado generated an economic impact of \$8.7 billion in FY2022 for the State of Colorado
- The University of Colorado's affiliates, including the University of Colorado Hospital and Children's Hospital Colorado generated an additional economic impact of \$4.6 billion
- The university directly employed a total of **47,513 faculty, staff, and student workers**; **\$2.4B** in salaries.
- The university operated on \$4.7 billion in revenue, with a significant portion relating to sponsored programs and other restricted fund activity
- The total economic impact for each CU campus is as follows:
  - CU Boulder, **\$3.3 billion;** CU Anschutz, **\$3.9 billion;** CU Denver, **\$798 million;** UCCS, **\$440 million**
  - Anschutz Affiliate Hospitals, **\$4.6 billion**

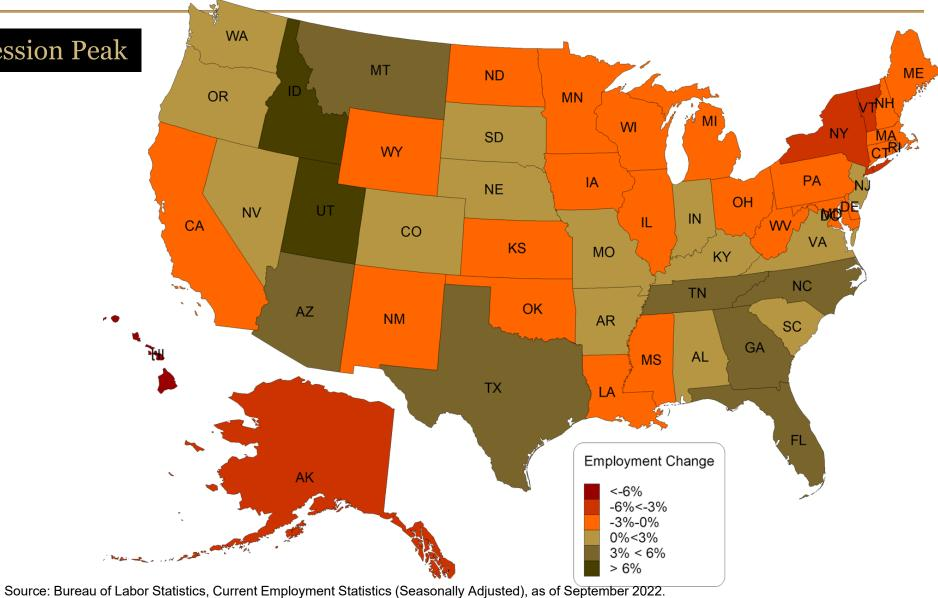
# U.S. Real GDP



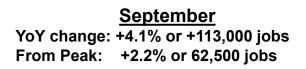
Source: Bureau of Economic Analysis and Consensus Forecasts.

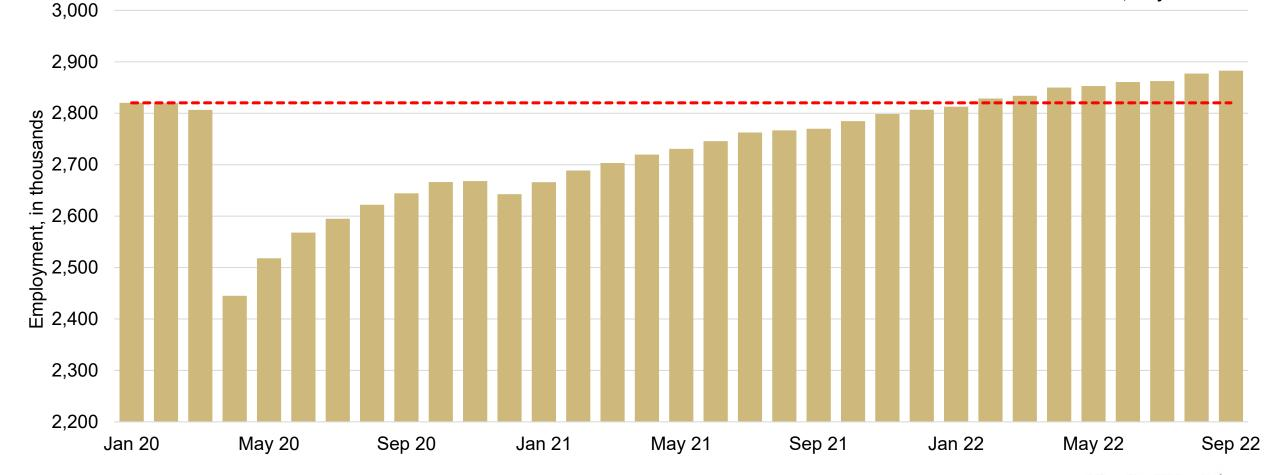
# Employment Recovery

Change from Prerecession Peak



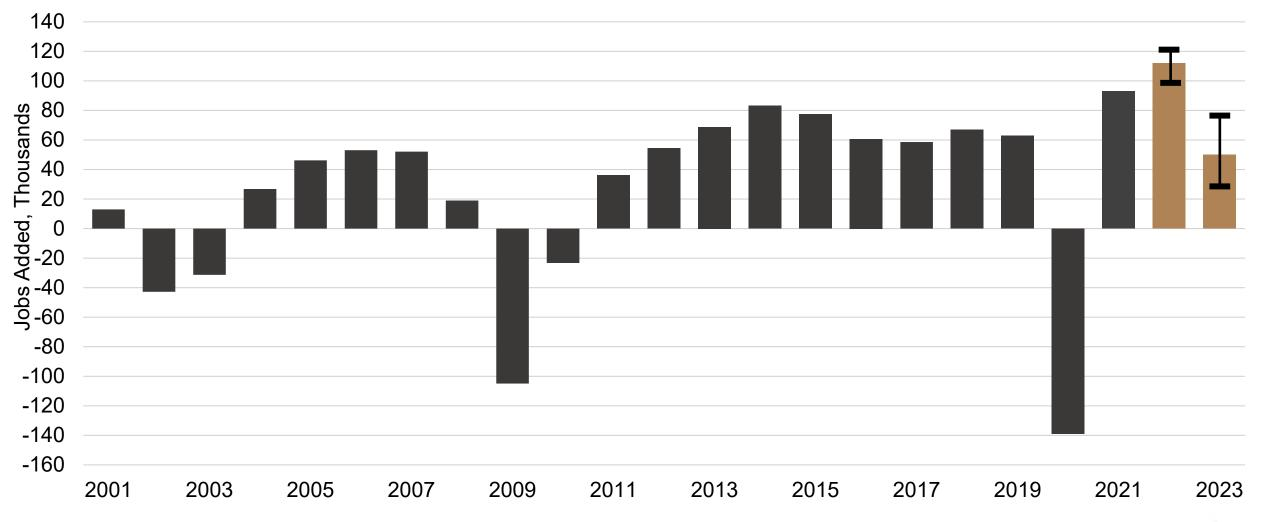
#### Colorado Employment





Source: Bureau of Labor Statistics, CES.


#### Colorado Employment Change



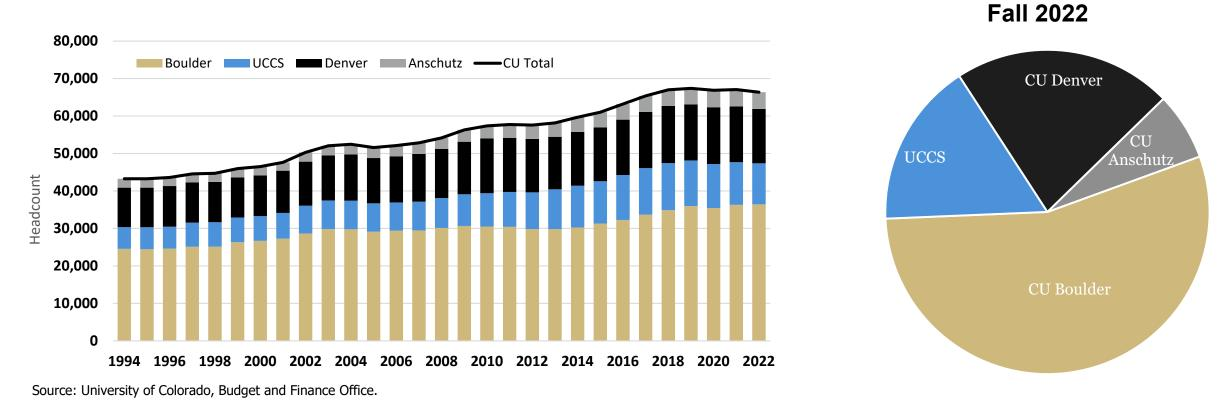
Sources: Colorado Department of Labor and Employment and the Colorado Business Economic Outlook Committee.

Economic Impact: Sources of Impact

Education Construction Research Visitors Technology Transfer Workforce



#### Enrollment

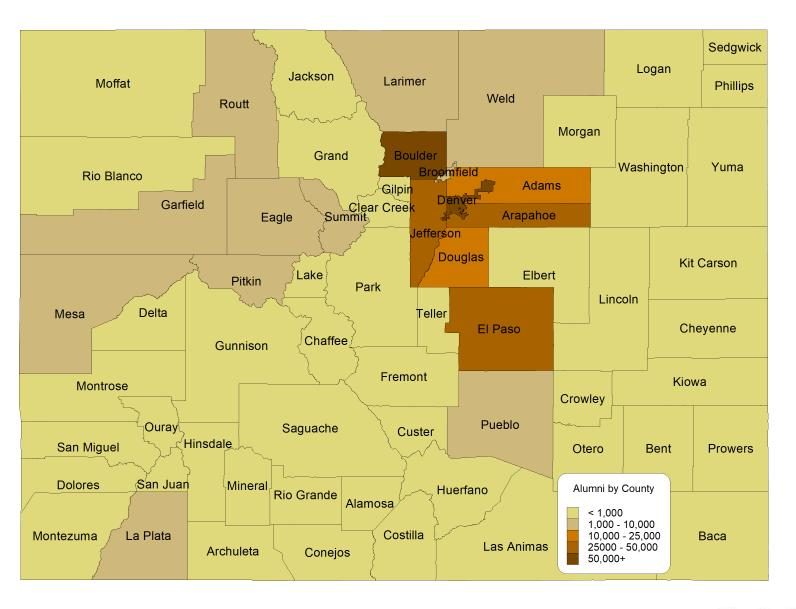


10

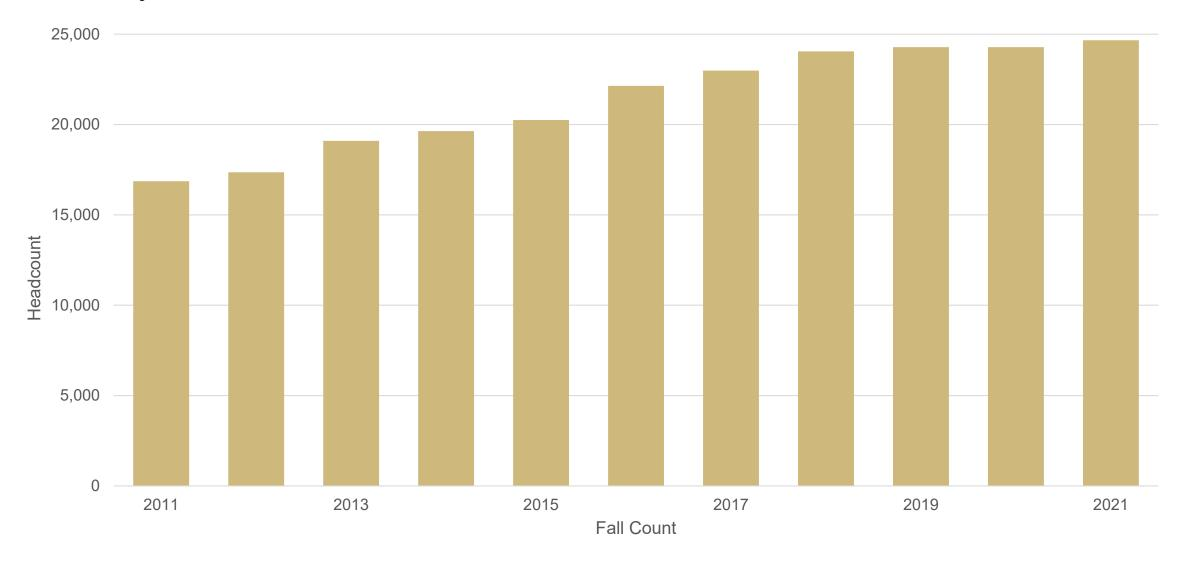
Source: University of Colorado, Budget and Finance Office.

#### Alumni in Colorado

CU System	304,546		
CU Boulder	153,279		
UCCS	38,592		
CU Denver	79,967		
CU Anschutz	31,453		



#### Faculty and Staff



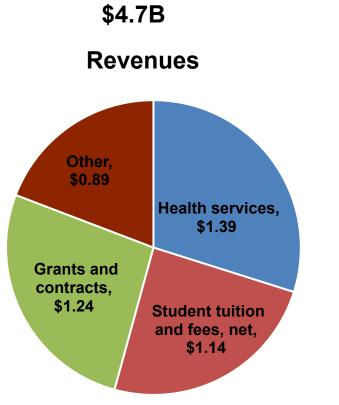
#### Employees

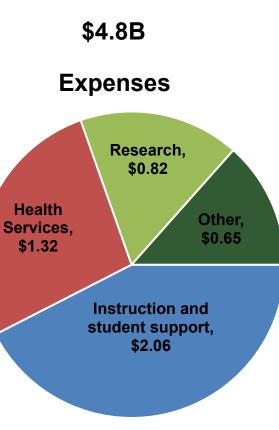
			Where they live					
¥		Campus	Boulder MSA	Co. Springs MSA	Denver MSA	All Other	Total	
Where they work	Γ	CU Boulder	12,651	238	5,522	3,912	22,323	
		UCCS	11	3,017	353	488	3,870	
	4	CU Denver	353	102	4,297	667	5,420	
		CU Anschutz	498	279	13,079	1,250	15,107	
hei	L	System	167	12	481	134	793	
$\geq$		Total	13,680	3,649	23,733	6,451	47,513	

and		Campus	Faculty and Staff	Student Workers	Total Employment
		CU Boulder	13,831	8,492	22,323
Staff, dents		UCCS	2,349	1,520	3,870
	4	CU Denver	3,560	1,860	5,420
lty, Stu		CU Anschutz	14,040	1,067	15,107
CU	L	System	771	22	793
Fa		Total	34,551	12,962	47,513

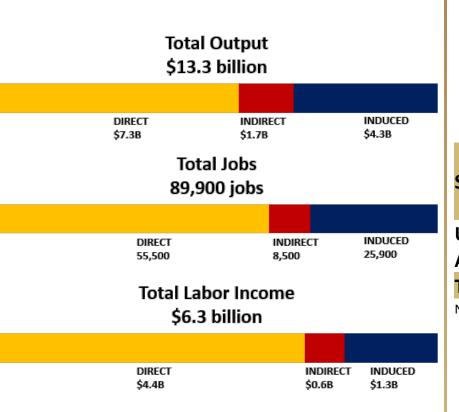
Source: Note: Includes student workers, temporary workers, officer/exempt professional, classified staff, student other, research faculty, clinical faculty, other faculty, and regular faculty. Number of employees based on based on a September HCM snapshot.

Total FY 2021-22 Budget





#### Economic Impact FY 2021-22



Source	Employment (Direct and Supported)	Labor Income (In Billions)	Value Added (In Billions)	Output (In Billions)
University of Colorado Impact	58,416	\$4.3	\$5.6	\$8.7
Anschutz Campus Hospitals Impact	31,475	\$2.0	\$2.4	\$4.6
Total Combined Impact	89,891	\$6.3	\$8.0	\$13.3

Note: Anschutz Campus hospitals are independent enterprises and not reflected on University of Colorado financial statements.

#### CU Economic Impact on Colorado by MSA (Metropolitan Statistical Area)

Total Impact of CU Campuses: \$8.7 billion

